

GOAL

60% Degree/Credential Attainment by 2030

85,000 COMPLETERS BY 2030

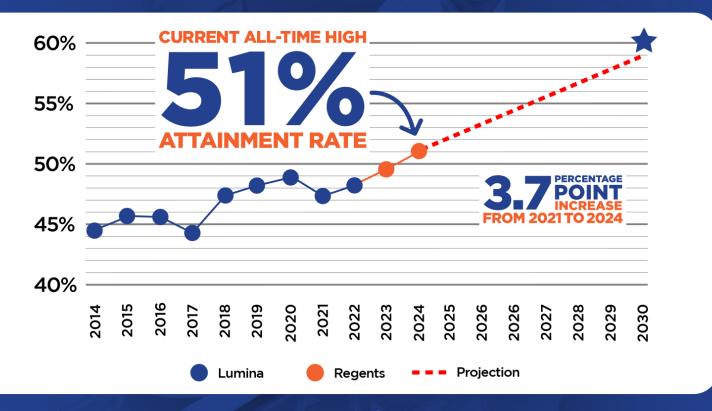


51%

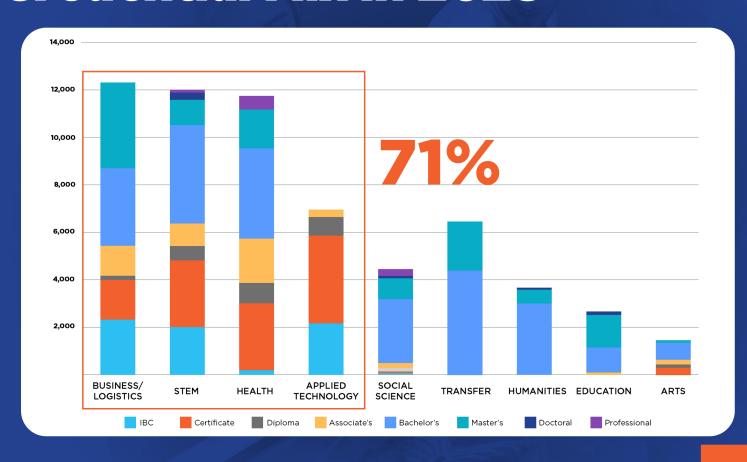
HIGHEST EVER LOUISIANA ATTAINMENT RATE IN 2024

> 73,461 TODAY (2024)

## Progress to 2030 Goal



## **Credential Mix in 2023**









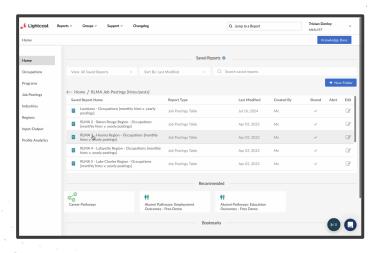




# 85% of Louisiana's Graduates are in 3-, 4- or 5-Star Jobs




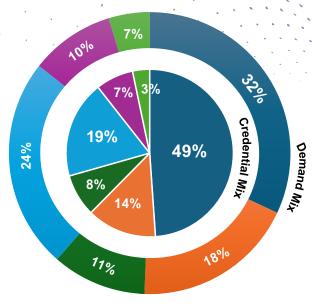
# Visualizing Data in Louisiana



Louisiana Board of Regents uses Lightcast to better understand workforce needs and how to bridge the education-to-workforce pipeline in the state.







#### **Credential Demand Mix in 2024**



# Strengthening Workforce Participation



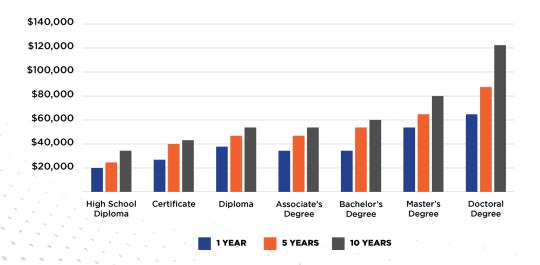


Our partnership with Louisiana's two-year and four-year institutions is critical to produce a ready workforce that addresses the unique local and regional needs of business and industry. Our strong collaboration with the Board of Regents has positioned us to move policy that impacts and advances our state farther and faster. This collective one-team approach is the secret sauce to improve our state.



**Secretary Susana Schowen**Louisiana Workforce Commission

#### **ROI** to the Student



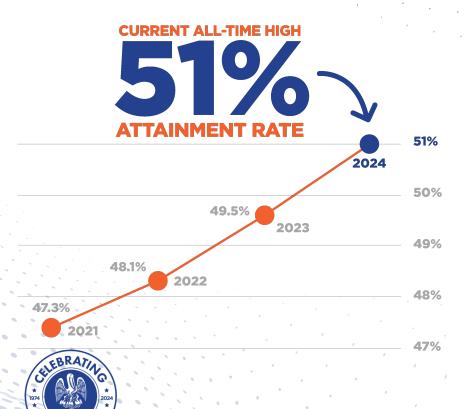
On average, this year's graduates will earn \$946,000 more across their lifetime than a high-school graduate.

#### They are:

- · Much more likely to be employed
- Much less likely to be impoverished
- Much less likely to be incarcerated
- Much more likely to live a longer healthier life



#### Where Are We Now?




Each percentage point increase is roughly 23,000 additional Louisianans with a credential.

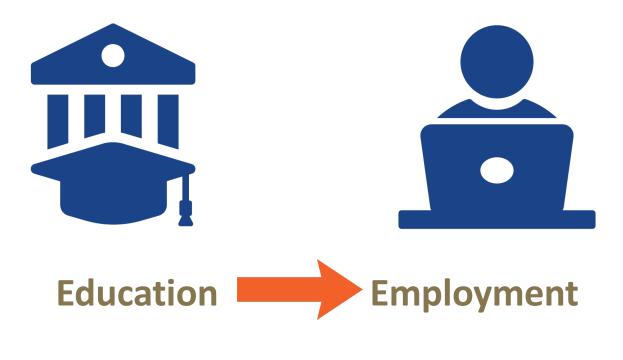
#### **ROI** to the State




- 195,000 more people with credentials
- Earn almost \$200 billion in additional salary
- Bring additional \$127 billion to Louisiana business
- Contribute additional \$12 billion in state and local taxes
- Reduction in costs to the state for Medicaid, Corrections, etc.



#### **Statewide Strategic Academic Planning**






# Statewide Strategic Occupational Areas



Academic Affairs carried out a **gap analysis** region by region that utilized real-time employment data from our new *Lightcast* platform to identify the occupation areas with **greatest** need for capacity expansion.

That gap analysis was discussed with Regional Economic Development partners, Louisiana Economic Development and the Louisiana Workforce Commission and shared with campuses.



# Statewide Strategic Occupational Areas

- Healthcare Diagnosing and Technologists
- Computer Occupations
- Engineers and E. Tech
- Mathematical Sciences
- Financial Specialists
- Social Workers
- K12 Teachers
- Repair Technicians

# Pathway to 2030



INCREASE COLLEGE GOING



IMPROVE COLLEGE SUCCESS



RECOGNIZE ALL
CREDENTIALS OF VALUE



ENGAGEMENT
MILESTONES
PATHWAYS
CHOICE

**AFFORDABILITY** 

**EVERYONE** 

LEARNING MINDSETS





# HIGH SCHOOL STUDENTS PARTICIPATED IN DUAL ENROLLMENT IN 2023-24

1,100 AFRICAN AMERICAN STUDENTS
TAKING DUAL ENROLLMENT COURSES COMPARED TO THE PREVIOUS YEAR

## Increase College Going



PROMOTING ADMISSIONS



M.J. FOSTER
PROMISE PROGRAM

# Improve Student Success



WORK-BASED LEARNING



SCALING UP
MATH / ENGLISH REFORM



MEAUXMENTUM SUMMIT







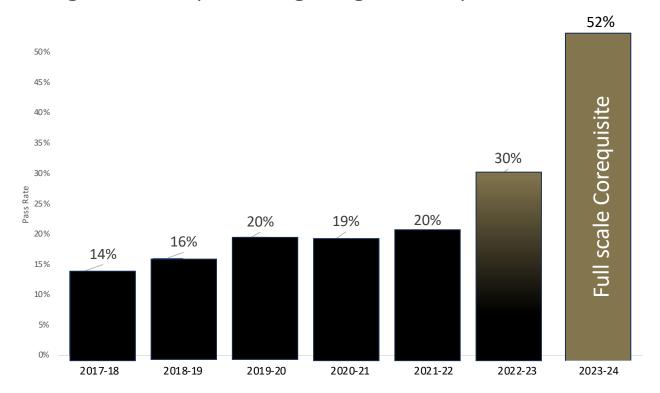






### **Scaling Corequisite**

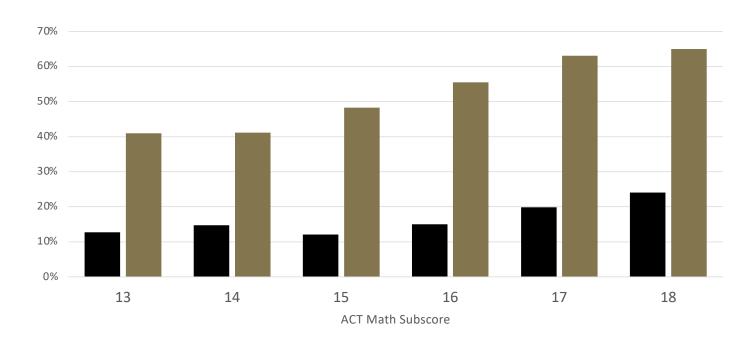
College Math Completion beginning in Developmental Education






## **Scaling Corequisite**

College Math Completion beginning in Developmental Education





REVERSE TRANSFER UNIVERSAL TRANSFER PATHWAYS

MORE CREDENTIALS

